College of Education



Global Engagement Report



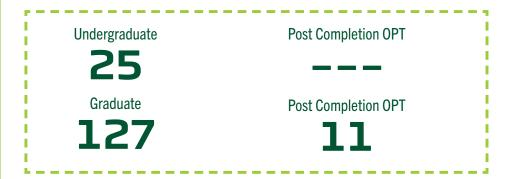


Table of Contents

1	nternational Student Enrollment	4
	Enrollment Totals Top Majors for International Students Countries of Origin	
J	nternational Scholars	5
	Countries of Origin J-1 Scholar Types	
E	Education Abroad	6
	Education Abroad Sponsored Travel Top Destinations for USF Education Abroad programming Student Demographics	
١	/irtual Global Learning	8
	Virtual Programming Student Demographics	
S	Student Global Activities	9
	Independent Student Travel Peace Corps Prep Student Participants Global Citizens Award Participants Global Scholarships Virtual Global Exchange Summary	
F	Faculty Global Activities	10
	Faculty Publication Summary Faculty Fulbright Awards Faculty International Travel	
(Current International Partnerships	11

International Student Enrollment 2023-2024

International Student Totals as of Fall 2023



Top Countries of Origin



Majors for International Students

Top Undergraduate Majors	
Exercise Science	11
Elementary Education	4
(Pre-) Elementary Education	2
English Education	2

Top Graduate Majors		
Curriculum & Instruction	70	
Tech in Edu & 2nd Lang Acq	12	
Foreign Language Education	7	
Exercise Science	6	
Science Education	6	

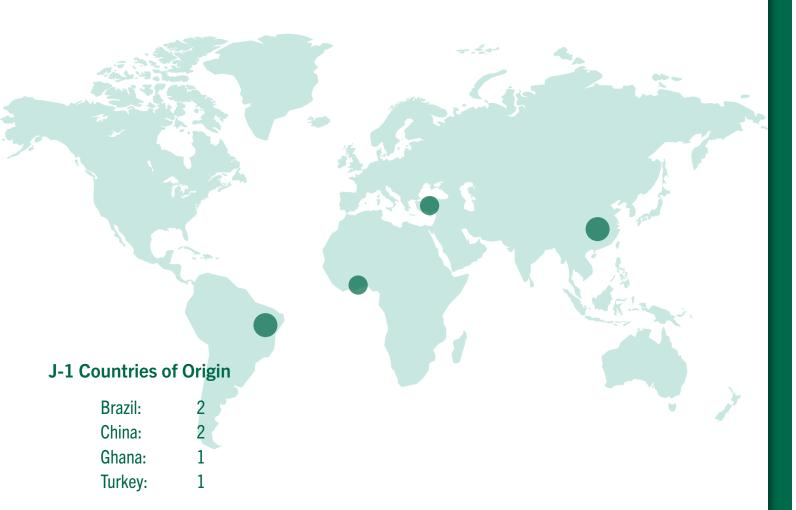
Graduate

30

21

20

International Scholars 2023-2024



J-1 Scholar Types

Research Scholar(s):	3
Professor(s):	
Short-Term Scholar(s):	3
Specialist(s):	
Total J-1 Scholars:	6

Education Abroad 2021-2024


Education Abroad Sponsored Travel

Students traveling on *for-credit* USF Education Abroad programs, affiliated provider programs, and as exchange students with partner universities are summarized below. Independent, *for-credit* student travelers are also included in the immediate totals below.

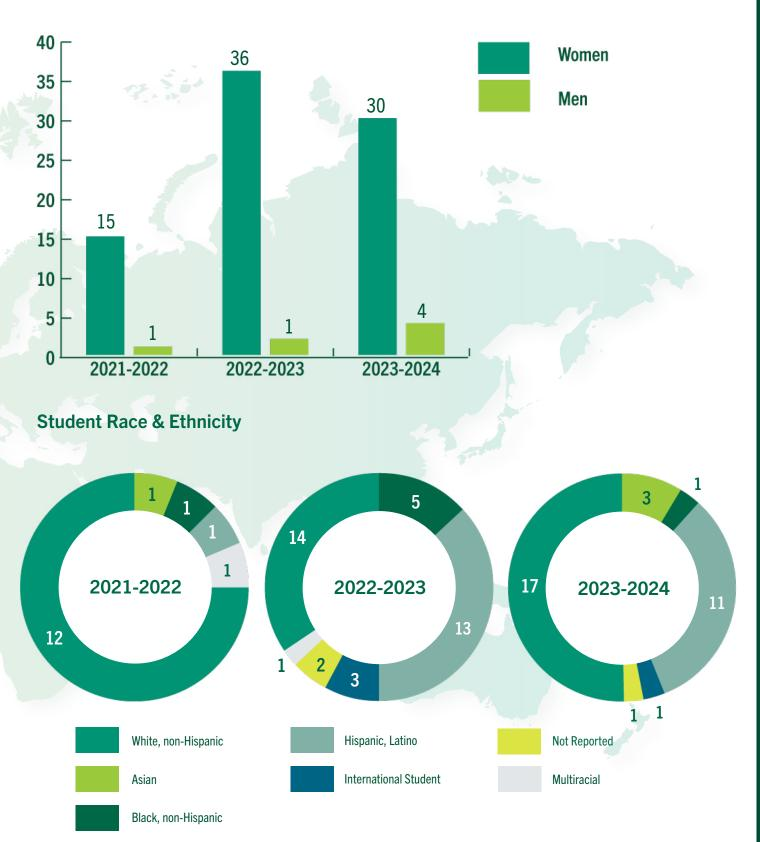
	2021-2022	2022-2023	2023-2024
Total Students	16	38	34
Undergraduate Graduate	14 2	19 19	24 10
First Generation	2	22	17
Program Type *			
	2021-2022	2022-2023	2023-2024 🥑
Faculty-Led	15	31	24
Semester Exchange			1
Affiliate Providers			2

*Independent student-related travel is not reported in the "Program Type" numbers, and only for-credit experiences are reflected in the "Total Students" figures above. All independent student is reported on page 9.

Top Destinations for USF Education Abroad Programming



Student Gender



7

Virtual Global Learning 2021-2024

Virtual Programs

	2021-2022	2022-2023	2023-2024
Virtual Internships		i A	
Global Career Accelerator	4		2
Virtual Global Exchange	7	3	47

Student Race & Ethnicity	2021-2022	2022-2023	2023-2024
White, non-Hispanic	6	2	33
Black, non-Hispanic	1		5
Asian			
Hispanic, Latino	3		11
International Student			
Multiracial	1	1	
Unknown Race/Ethnicity			

5 Women	3	Women	38 Women
6 Men		Men	11 Men
Total	2021-2022	2022-2023	2023-2024
Participants	Total: 11	Total: 3	Total: 49

Student Global Activities 2021-2024

Independent Student Travel

Undergraduate & Graduate students traveling independently for research, conference participation, community service, or internships. These students *may or may not* be included in the Study Abroad figures on page 6 depending on the credit-status of the experience.



*The first number counts students enrolled in VGE classes offered by your college. The bracketed number is the total number of students from your college who attended a VGE class from *any* college/program.

Faculty Global Activities Faculty International Publications Summary, 2019-2023^{*} **Category Normalized** Web of Science Number of H-Index Documents (C.N.) Citation Impact **Faculty Researchers** 583 141 29 1.17 International International C.N. Domestic Domestic C.N. Citation Impact Collaborations Collaborations **Citation Impact** 129 319 1.751.13 **Top Subject Areas of Top Departments of Top Countries of** Collaboration (# Docs) Int'l Collaboration (# Docs) Int'l Collaboration (# Docs) China 43 Education & 53 Educational and **Educational Research Psychological Studies** 88 United Kingdom 18 Curriculum. Instruction. 21 **Sport Sciences** 16 & Learning Canada 13 Educational Psychology 14 L.L.E.E.P.E. 14

*Publication information from InCItes, MyOrganization, 2019-2023

Faculty Fulbright Awards

2021-2022

Jenifer Hartman | Kenya

2022-2023

James Duplass | Latvia

2023-2024



Faculty International Travel [By number of faculty]

	2021-2022	2022-2023	2023-2024
Business	16	36	29
Faculty-Staff with Students	1	4	2

Current International Partnerships

Country	Agreement Type	Partner(s)	Expiration	Status
Germany	General Collaboration Agreement	University of Bremen	7/17/2028	Active
Description: This is a university-wi Leadership, Policy, ar	de general collaboration agre nd Lifelong Learning.	ement sponsored by the USF	College of Education ar	nd the Department of
Contact(s): victorh@usf.edu (Hon	ne Principal)		No.	
Latvia	General Collaboration Agreement	University of Latvia	2/28/2028	Active
<i>Description:</i> This is a university-wi Curriculum, Instruction	de general collaboration agre on, and Learning.	ement sponsored by the USF	College of Education ar	nd the Department of
Contact(s): bcruz@usf.edu (Hom	e Principal)		- Sec	
Maldives	General Collaboration Agreement	Villa College	9/1/2028	Active
Description: This is a university-wi campus.	de general collaboration agre	ement sponsored by the USF	College of Education or	the St. Petersburg
Contact(s): vanover@usf.edu (Ho	me Principal)	5 - 5 - 5 - 5 - 5 - 5 - 5 - 5 - 5 - 5 -	af t	
Sweden	General Collaboration Agreement	Stockholm University	10/7/2029	Active
Description: This is a university-wi Leadership, Policy, ar	de general collaboration agre nd Lifelong Learning.	ement sponsored by the Colle	ege of Education and the	e Department of
Contact(s): victorh@usf.edu (Hor	ne Principal)		212	
The Bahamas	Memorandum of Understanding	University of the Bahamas	7/21/2028	Active
Description: This is a college-spec	ific memorandum of understa	anding agreement sponsored	by the USF College of E	ducation.
Contact(s): TBD			V	a start and a start a

