



# Office of Fraternity and Sorority Life Grade Point Average Report Fall 2024



### Contents

Executive Summary	3
How to Read the Grade Report	
Overall Community Academic Information	7
SL Community Term GPA Data	8
SL Community Cumulative GPA Data	9
nterfraternity Council (IFC) GPA Data	10
Multicultural Greek Council (MGC) GPA Data	11
National Pan-Hellenic Council (NPHC) Data	12
Panhellenic Association (PHA) Data	13



# **Executive Summary**

The Fall 2024 the Office of Fraternity and Sorority Life (OFSL) community saw both positive and negative changes in the Grade Point Average (GPA) of chapters and councils. Outlined in this document will show the trends of our community.

#### Membership Summary

- Total Membership Sizes:
  - Comparing Fall 2023 to Fall 2024, there is a 3.5% increase in Total membership size (Fall 2023: 2,157 and Fall 2024: 2,233)
    - IFC Membership: 4.44% increase
    - MGC Membership: 0.75% increase
    - NPHC Membership: 19.75% decrease
    - PHA Membership: 4.83% increase
- New Members
  - Comparing Fall 2023 to Fall 2024, there is a 17.13% increase in all FSL New Members
    - IFC Membership: **20.1% increase** (from 174 to 209)
    - MGC Membership: **0% increase** (27 both semesters)
    - NPHC Membership: **733.3% increase** (from 3 to 25)
    - PHA Membership: 11.1% increase (from 368 to 409)

#### Term GPA Data:

- The All FSL Average of 3.345 is **below** the All-Undergraduate Average of 3.363
  - All FSL New Members GPA of 3.25 is below the All-Undergraduate Average of 3.363
- There are 17 Chapters (38.6% of all chapters) who are **above** the All-Undergraduate Average GPA of 3.363
  - o PHA is the only Council who is **above** the All-Undergraduate Average
- Of the 32 Chapters who had New Members, there are 10 (31.25 %) above the All-Undergraduate Average GPA of 3.363
- Percent Change
  - There are 34 chapters (77.2%) had a positive increase in their GPA Percent Change from the previous Spring 2024 semester.
  - Conversely 10 chapters (22.7%) had a negative decrease in the GPA Percent Change from the previous Spring 2024 semester.
  - There are 15 Chapters (55.5%) who had a positive increase in their New Member GPA from the prior semester.



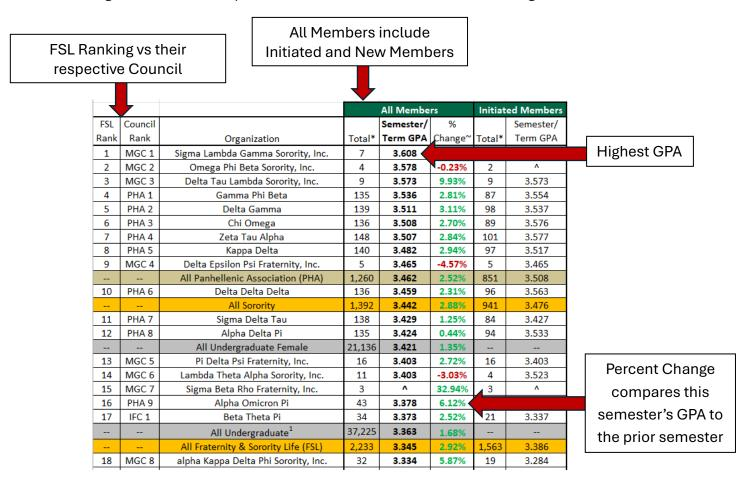
#### Cumulative GPA Data:

- The All FSL Average of 3.337 is **below** the All-Undergraduate Average of 3.345
  - All FSL New Members GPA of 3.361 is above the All-Undergraduate Average of 3.345
- There are 18 Chapters (40.9%) who are **above** the All-Undergraduate Average GPA of 3.345
  - o PHA is the only Council **above** the All-Undergraduate GPA
- Of the 32 Chapters who had New Members, there are 12 Chapters (37.5%) who are above the All-Undergraduate Average GPA of 3.345
- Percent Change
  - There are 31 chapters (70.4%) had a positive increase in their GPA Percent Change from the previous Spring 2024 semester.
  - Conversely 13 chapters (29.5%) had a negative decrease in the GPA Percent Change from the previous Spring 2024 semester
  - There are 16 Chapters (59.2%) who had a negative decrease in their New Member GPA from the prior semester.

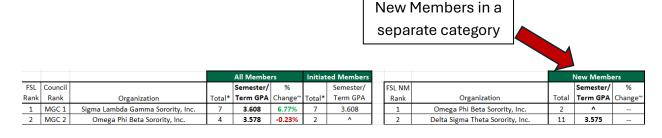


## How to Read the Grade Report

All the Grade Report pages will be structured the same way – Average GPA's are sorted from <u>highest GPA at the top</u> to the <u>lowest GPA at the bottom</u> according to all Total members

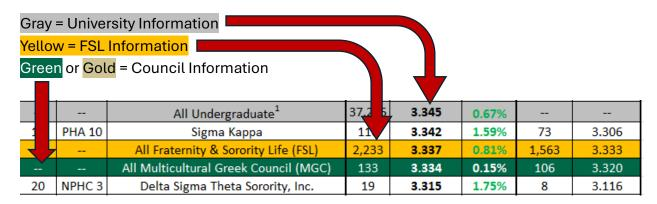


Average New Member GPAs are separated into a different table on the right side of every page – again, ranked from highest to lowest.





There are also categories <u>ranked within</u> the chapters and Councils – All FSL, All Fraternity, All Sorority, each Council's Averages, All Undergraduate GPA, All Undergraduate Female, and All Undergraduate Male.



- Page 7: Shows GPAs Overall Data with chapters omitted
- Page 8: Shows the entire FSL community for <u>only</u> semester/term data, meaning only student grades from their Fall 2024 classes.
- Page 9: Shows the entire FSL community for the student's cumulative GPA data.
- All subsequent pages (pages 10 to 13) will display each Council's data
  - o Page 10 is IFC
  - Page 11 is MGC
  - o Page 12 is NPHC
  - o Page 13 is PHA
- Chapters who have less than or equal to 3 members, in any category, will be showing a " ^ " notation. This is to protect the individual members' grades confidentially

As always, if you have any questions, please do not hesitate to reach out.

### Office of Fraternity and Sorority Life (OFSL)

Student Success / Student Affairs
University of South Florida, Tampa Campus
4202 E. Fowler Ave., MSC 4100
Tampa, FL 33620-2246
(813) 974-7335
fraternitysorority@usf.edu
www.usf.edu/fsl

# **Fraternity and Sorority Life Grade Report**





Fraternity & Sorority Life

Updated: 03-07-2025 01:30PM

### **Overall Community Academic Information - Fall 2024**

FCI O	
FSL Overview	
Total Number of Members	2,233
Active/Initiated Members	1,563
New Members	670
Average Chapter Size	51
Highest Chapter Size	148
Lowest Chapter Size	2

Interfraternity Council (IFC)					
Total Number of Members	775				
Active/Initiated Members	566				
New Members	209				
Average Chapter Size	60				
Highest Chapter Size	94				
Lowest Chapter Size	23				

Multicultural Greek Council (MGC)					
Total Number of Members	133				
Active/Initiated Members	106				
New Members	27				
Average Chapter Size	11				
Highest Chapter Size	32				
Lowest Chapter Size	3				
Fraternity Members	40				
Sorority Members	93				

National Pan-Hellenic Council (NPHC)					
Total Number of Members	65				
Active/Initiated Members	40				
New Members	25				
Average Chapter Size	7				
Highest Chapter Size	19				
Lowest Chapter Size	2				
Fraternity Members	26				
Sorority Members	39				

Panhellenic Association (PHA)					
Total Number of Members	1,260				
Active/Initiated Members	851				
New Members	409				
Average Chapter Size	126				
Highest Chapter Size	148				
Lowest Chapter Size	43				

TERM	All Members			Initia	ated Members
Organization	Total*	Term GPA	% Change~	Total*	Term GPA
All Panhellenic Association (PHA)	1,260	3.462	2.52%	851	3.508
All Sorority	1,392	3.442	2.88%	941	3.476
All Undergraduate Female	21,136	3.421	1.35%		
All Undergraduate <sup>1</sup>	37,225	3.363	1.68%		1
All Fraternity & Sorority Life (FSL)	2,233	3.345	2.92%	1,563	3.386
All Undergraduate Male	16,081	3.286	2.12%		
All Multicultural Greek Council (MGC)	133	3.241	3.97%	106	3.201
All Interfraternity Council (IFC)	775	3.191	3.06%	566	3.262
All Undergraduate Undisclosed	8	3.188	-13.41%		
All Fraternity	841	3.179	2.90%	622	3.246
All National Pan-Hellenic Council (NPHC)	65	3.059	5.27%	40	2.940

TERM	New Members			
Organization	Total	Term GPA	% Change~	
All Undergraduate Female	21,136	3.421	1.35%	
All Multicultural Greek Council (MGC)	27	3.388	17.66%	
All Sorority	451	3.372	4.12%	
All Panhellenic Association (PHA)	409	3.367	-1.96%	
All Undergraduate <sup>1</sup>	37,225	3.363	1.68%	
All Undergraduate Male	16,081	3.286	2.12%	
All Fraternity & Sorority Life (FSL)	670	3.250	4.34%	
All National Pan-Hellenic Council (NPHC)	25	3.237	14.35%	
All Undergraduate Undisclosed	8	3.188	-13.41%	
All Interfraternity Council (IFC)	209	2.999	-1.50%	
All Fraternity	218	2.992	-1.29%	

CUMULATIVE	All Members			Initi	ated Members
Organization	Total*	<b>Cumulative GPA</b>	% Change~	Total*	Cumulative GPA
All Panhellenic Association (PHA)	1,260	3.436	0.91%	851	3.436
All Sorority	1,392	3.422	0.86%	941	3.419
All Undergraduate Female	21,136	3.402	0.59%		
All Undergraduate <sup>1</sup>	37,225	3.345	0.67%	1	
All Fraternity & Sorority Life (FSL)	2,233	3.337	0.81%	1,563	3.333
All Multicultural Greek Council (MGC)	133	3.334	0.15%	106	3.320
All Undergraduate Male	16,081	3.272	0.78%		
All Undergraduate Undisclosed	8	3.264	-12.63%		
All Fraternity	841	3.201	0.75%	622	3.200
All Interfraternity Council (IFC)	775	3.201	0.71%	566	3.199
All National Pan-Hellenic Council (NPHC)	65	3.181	2.36%	40	3.118

CUMULATIVE	New Members				
Organization	Total	Cumulative GPA	% Change~		
All Sorority	451	3.435	2.45%		
All Panhellenic Association (PHA)	409	3.435	-0.82%		
All Multicultural Greek Council (MGC)	27	3.418	4.39%		
All Undergraduate Female	21,136	3.402	0.59%		
All Fraternity & Sorority Life (FSL)	670	3.361	1.20%		
All Undergraduate <sup>1</sup>	37,225	3.345	0.67%		
All National Pan-Hellenic Council (NPHC)	25	3.313	3.52%		
All Undergraduate Male	16,081	3.272	0.78%		
All Undergraduate Undisclosed	8	3.264	-12.63%		
All Interfraternity Council (IFC)	209	3.216	-2.62%		
All Fraternity	219	3.205	-2.88%		

<sup>\*</sup>Total All Members are calculated into the Average GPAs and does not include members with undefined status or abroad members without a listed GPA

<sup>~ %</sup> Change is the difference between the current semester versus the previous semester

<sup>^</sup>Chapter has ≤ 3 members, so their GPA will not be released for privacy

<sup>--</sup>Not Applicable

<sup>&</sup>lt;sup>1</sup>All Undergraduate Total students does not include 8 All Undergraduate Undisclosed students



### Fall 2024 Semester/Term GPA Data

Updated: 02-28-2025 02:30PM

		aternity & Sorority Life		All Members		Initiat	ed Members
FSL	Council			Semester/	%		Semester/
Rank	Rank	Organization	Total*	Term GPA	Change~	Total*	Term GPA
1	MGC 1	Sigma Lambda Gamma Sorority, Inc.	7	3.608	6.77%	7	3.608
2	MGC 2	Omega Phi Beta Sorority, Inc.	4	3.578	-0.23%	2	٨
3	MGC 3	Delta Tau Lambda Sorority, Inc.	9	3.573	9.93%	9	3.573
4	PHA 1	Gamma Phi Beta	135	3.536	2.81%	87	3.554
5	PHA 2	Delta Gamma	139	3.511	3.11%	98	3.537
6	PHA 3	Chi Omega	136	3.508	2.70%	89	3.576
7	PHA 4	Zeta Tau Alpha	148	3.507	2.84%	101	3.577
8	PHA 5	Kappa Delta	140	3.482	2.94%	97	3.517
9	MGC 4	Delta Epsilon Psi Fraternity, Inc.	5	3.465	-4.57%	5	3.465
		All Panhellenic Association (PHA)	1,260	3.462	2.52%	851	3.508
10	PHA 6	Delta Delta	136	3.459	2.31%	96	3.563
		All Sorority	1,392	3.442	2.88%	941	3.476
11	PHA 7	Sigma Delta Tau	138	3.429	1.25%	84	3.427
12	PHA 8	Alpha Delta Pi	135	3.424	0.44%	94	3.533
		All Undergraduate Female	21,136	3.421	1.35%		
13	MGC 5	Pi Delta Psi Fraternity, Inc.	16	3.403	2.72%	16	3.403
14	MGC 6	Lambda Theta Alpha Sorority, Inc.	11	3.403	-3.03%	4	3.523
15	MGC 7	Sigma Beta Rho Fraternity, Inc.	3	۸	32.94%	3	۸ 2 2 0 7
16	PHA 9	Alpha Omicron Pi	43	3.378	6.12%	32	3.387
17	IFC 1	Beta Theta Pi	34	3.373	2.52%	21	3.337
		All Undergraduate <sup>1</sup>	37,225	3.363	1.68%		
		All Fraternity & Sorority Life (FSL)	2,233	3.345	2.92%	1,563	3.386
18	MGC 8	alpha Kappa Delta Phi Sorority, Inc.	32	3.334	5.87%	19	3.284
19	IFC 2	Sigma Phi Epsilon	45	3.305	5.36%	36	3.381
20	PHA 10	Sigma Kappa	110	3.287	2.14%	37	3.252
		All Undergraduate Male	16,081	3.286	2.12%		2 222
21	IFC 3	Zeta Beta Tau	89	3.281	3.40%	74	3.303
22	NPHC 1	Delta Sigma Theta Sorority, Inc. Sigma Nu	19	3.267	8.89%	8	2.820
25	IFC 4	All Multicultural Greek Council (MGC)	45	3.260	11.94%	32	3.297
24	IFC 5	Phi Delta Theta	133 92	3.241 3.221	3.97%	106 75	3.201 3.258
25	IFC 6	Sigma Alpha Epsilon	58	3.208	2.91% 3.48%	46	3.245
26	IFC 7	Sigma Pi	23	3.202	9.96%	19	3.315
27	IFC 8	Pi Kappa Alpha	94	3.197	3.26%	64	3.282
		All Interfraternity Council (IFC)	775	3.191	3.06%	566	3.262
28	IFC 9	Delta Tau Delta	67	3.189	1.76%	43	3.218
		All Undergraduate Undisclosed	8	3.188	-13.41%		
29	IFC 10	Alpha Epsilon Pi	41	3.181	-2.12%	26	3.407
		All Fraternity	841	3.179	2.90%	622	3.246
30	NPHC 2	Alpha Kappa Alpha Sorority, Inc.	14	3.177	14.64%	5	2.986
31	NPHC 3	Zeta Phi Beta Sorority, Inc.	2	۸	-3.91%	2	٨
32	IFC 11	Sigma Chi	83	3.141	1.96%	64	3.270
33	NPHC 4	lota Phi Theta Fraternity, Inc.	3	۸	-13.56%	3	۸
		All National Pan-Hellenic Council (NPHC)	65	3.059	5.27%	40	2.940
34	NPHC 5	Sigma Gamma Rho Sorority, Inc.	4	3.056	23.91%	4	3.056
35	NPHC 6	Kappa Alpha Psi Fraternity, Inc.	7	3.013	-12.93%	5	3.166
36	IFC 12	Kappa Sigma	76	3.004	2.06%	47	3.156
37	MGC 9	Chi Upsilon Sigma Sorority, Inc.	7	2.973	-4.47%	7	2.973
38	NPHC 7	Phi Beta Sigma Fraternity, Inc.	4	2.945	-10.07%	4	2.945
39	MGC 10	Kappa Phi Lambda Sorority, Inc.	23	2.942	2.36%	23	2.942
40	MGC 11	Sigma Lambda Beta Fraternity, Inc.	13	2.937	11.65%	9	2.763
41	IFC 13	Pi Kappa Phi	28	2.809	0.08%	19	2.699
42	NPHC 8	Alpha Phi Alpha Fraternity, Inc.	7	2.650	-4.28%	7	2.650
43	MGC 12	Lambda Theta Phi Fraternity, Inc.	3	۸	23.18%	2	۸
44	NPHC 9	Omega Psi Phi Fraternity, Inc.	5	2.384	15.96%	2	۸
*Total	All Memb	oers are calculated into the Average GPAs and	l does no	t include me	mbers with	n undefir	ned status or al

		New Members		
FSL NM			Semester/	%
Rank	Organization	Total	Term GPA	Change~
1	Omega Phi Beta Sorority, Inc.	2	۸	
2	Delta Sigma Theta Sorority, Inc.	11	3.575	
3	Gamma Phi Beta	48	3.504	-5.13%
4	Lambda Theta Phi Fraternity, Inc.	1	۸	27.56%
5	Delta Gamma	41	3.452	
6	Sigma Delta Tau	54	3.432	-0.99%
7	Beta Theta Pi	13	3.430	18.70%
	All Undergraduate Female	21,136	3.421	1.35%
8	alpha Kappa Delta Phi Sorority, Inc.	13	3.401	48.63%
9	Kappa Delta	43	3.400	9.28%
	All Multicultural Greek Council (MGC)	27	3.388	17.66%
10	Chi Omega	47	3.380	-1.45%
	All Sorority	451	3.372	4.12%
	All Panhellenic Association (PHA)	409	3.367	-1.96%
	All Undergraduate <sup>1</sup>	37,225	3.363	1.68%
11	Sigma Kappa	37	3.354	1.14%
12	Zeta Tau Alpha	47	3.354	-5.70%
13	Alpha Omicron Pi	11	3.351	3.88%
14	Lambda Theta Alpha Sorority, Inc.	7	3.347	-4.62%
15	Sigma Lambda Beta Fraternity, Inc.	4	3.296	24.28%
16	Alpha Kappa Alpha Sorority, Inc.	9	3.287	
	All Undergraduate Male	16,081	3.286	2.12%
	All Fraternity & Sorority Life (FSL)	670	3.250	4.34%
	All National Pan-Hellenic Council (NPHC)	25	3.237	14.35%
17	Delta Delta	40	3.207	-3.80%
	All Undergraduate Undisclosed	8	3.188	
18	Sigma Nu	13	3.170	17.12%
19	Zeta Beta Tau	15	3.161	2.08%
20	Alpha Delta Pi	41	3.160	-12.66%
21	Delta Tau Delta	24	3.142	11.21%
22	Sigma Alpha Epsilon	12	3.080	-5.01%
23	Phi Delta Theta	17	3.060	1.18%
24	Pi Kappa Phi	9	3.040	10.53%
25	Pi Kappa Alpha	30	3.010	5.70%
	All Interfraternity Council (IFC)	209	2.999	-1.50%
	All Fraternity	218	2.992	-1.29%
26	Sigma Phi Epsilon	9	2.991	0.86%
27	Alpha Epsilon Pi	15	2.774	3.17%
28	Kappa Sigma	29	2.773	-11.57%
29	Sigma Chi	19	2.723	-18.08%
30	Sigma Pi	4	2.692	-12.45%
31	Kappa Alpha Psi Fraternity, Inc.	2	۸	
32	Omega Psi Phi Fraternity, Inc.	3	۸	-21.27%

<sup>\*</sup>Total All Members are calculated into the Average GPAs and does not include members with undefined status or abroad members without a listed GPA

 $<sup>^{\</sup>sim}$  % Change is the difference between the current semester versus the previous semester

<sup>^</sup>Chapter has  $\leq$  3 members, so their GPA will not be released for privacy

<sup>--</sup>Not Applicable

<sup>&</sup>lt;sup>1</sup>All Undergraduate Total students does not include 8 All Undergraduate Undisclosed students



Fall 2024 Cumulative GPA Data

Updated: 02-25-2025 03:30PM

FSI   Council   Council		Frate	rnity & Sorority Life		All Members		Initiated Members	
MISC1   Sigma Lambda Gamma Sorority, Inc.   7   3.631   1.80%   7   3.631     MISC2   Delta Epislon Pai Fraternity, Inc.   5   3.539   1.35%   5   3.539     APHA 1	FSL	Council			Cumulative	%		Cumulative
MGC 2	Rank	Rank	Organization	Total*	GPA	Change~	Total*	GPA
PHA1	1	MGC 1	Sigma Lambda Gamma Sorority, Inc.	7	3.631	1.80%	7	3.631
3	2	MGC 2	Delta Epsilon Psi Fraternity, Inc.	5	3.539	1.53%	5	3.539
5         MGC 3         Delta Tau Lambda Sorority, Inc.         9         3.484         2.07%         9         3.485           6         PPHA 3         Zeta Tau Alpha         1148         3.476         -0.001%         101         3.485           7         PHA 4         Delta Gamma         139         3.468         1.54%         98         3.450           8         MGC 4         PI Delta Psi Fraternity, Inc.         16         3.47         1.86%         13         3.431           9         IFC 1         Beta Theta Pi         34         3.431         -0.00%         21         3.461           10         PHA 5         Alpha Delta Pi         135         3.424         0.41%         94         3.441           11         PHA 6         Delta Delta Delta         136         3.402         0.67%         96         3.438           11         PHA 7         Kapa Delta Tau         138         3.302         0.67%         96         3.438           12         PHA 7         Kapa Delta Tau         138         3.302         0.59%           All Undergraduate Female         130         3.020         0.59%           15         NPHC 2<	3	PHA 1		136	3.516	1.77%	89	3.523
6 PHA3	4	PHA 2	Gamma Phi Beta	135	3.511	0.95%	87	3.518
6 PHA3	5	MGC 3	Delta Tau Lambda Sorority, Inc.	9	3.484	2.07%	9	3.484
MGC 4	6	PHA 3		148	3.476	-0.001%	101	3.485
FC1	7	PHA 4	Delta Gamma	139	3.468	1.54%	98	3.450
FC1	8	MGC 4	Pi Delta Psi Fraternity, Inc.	16	3.447	1.86%	16	3.447
10			All Panhellenic Association (PHA)	1,260	3.436	0.91%	851	3.436
PHA 6	9	IFC 1	Beta Theta Pi	34	3.431	-0.10%	21	3.461
11	10	PHA 5	Alpha Delta Pi	135	3.424	0.41%	94	3.444
			All Sorority	1,392	3.422	0.86%	941	3.419
PHA 7	11	PHA 6	Delta Delta Delta	136	3.402	0.67%	96	3.438
13			All Undergraduate Female	21,136	3.402	0.59%		
14	12	PHA 7	Kappa Delta	140	3.400	0.85%	97	3.393
15	13	PHA 8	Sigma Delta Tau	138	3.389	-0.20%	84	3.363
16   MGC 5   Omega Phi Beta Sorority, Inc.   4   3.378   -5.30%   2   A	14	NPHC 1	Zeta Phi Beta Sorority, Inc.	2	^	7.84%	2	۸
16   MGC 5   Omega Phi Beta Sorority, Inc.   4   3.378   -5.30%   2   A			•	1	۸			٨
17					3.378			٨
18   MGC 6   alpha Kappa Delta Phi Sorority, Inc.   32   3.352   -0.39%   19   3.284		1		+				
All Undergraduate			-					ŧ
PHA 10								
All Fraternity & Sorority Life (FSL) 2,233 3.337 0.81% 1,563 3.333   All Multicultural Greek Council (MGC) 133 3.334 0.15% 106 3.320   20 NPHC 3 Delta Sigma Theta Sorority, Inc. 19 3.315 1.75% 8 3.116   21 MGC 7 Lambda Theta Alpha Sorority, Inc. 11 3.304 1.19% 4 3.298   22 IFC 2 Sigma Phi Epsilon 45 3.292 1.72% 36 3.305   23 IFC 3 Zeta Beta Tau 89 3.290 0.46% 74 3.288   All Undergraduate Male 16,081 3.272 0.78%   24 MGC 8 Sigma Beta Rho Fraternity, Inc. 3								
		PHA 10						
20							-	
MGC 7								
22								t
23		<del></del>		1				1
All Undergraduate Male								t
24         MGC 8         Sigma Beta Rho Fraternity, Inc.         3         ^         4.20%         3         ^             All Undergraduate Undisclosed         8         3.264         -12.63%             25         MGC 9         Chi Upsilon Sigma Sorority, Inc.         7         3.262         -3.56%         7         3.262           26         NPHC 4         Alpha Kappa Alpha Sorority, Inc.         14         3.261         0.97%         5         3.119           27         MGC 10         Kappa Alpha Sorority, Inc.         23         3.248         -1.48%         23         3.248           28         IFC 4         Sigma Alpha Epsilon Pi         41         3.239         -1.58%         26         3.260           30         IFC 6         Pi Kappa Alpha         94         3.235         1.53%         64         3.237           31         IFC 7         Phi Delta Theta         92         3.226         -0.01%         75         3.218           32         IFC 8         Delta Tau Delta         67         3.212         1.05%         43         3.218             All Interfraternity Council (IFC)         75         3.201 </td <td></td> <td></td> <td></td> <td></td> <td></td> <td></td> <td></td> <td></td>								
All Undergraduate Undisclosed 8 3.264 -12.63%								
25         MGC 9         Chi Upsilon Sigma Sorority, Inc.         7         3.262         -3.56%         7         3.262           26         NPHC 4         Alpha Kappa Alpha Sorority, Inc.         14         3.261         0.97%         5         3.119           27         MGC 10         Kappa Phi Lambda Sorority, Inc.         23         3.248         -1.48%         23         3.248           28         IFC 4         Sigma Alpha Epsilon         58         3.247         0.86%         46         3.243           29         IFC 5         Alpha Epsilon Pi         41         3.239         -1.58%         26         3.260           30         IFC 6         Pi Kappa Alpha         94         3.235         1.53%         64         3.237           31         IFC 7         Phi Delta Theta         92         3.226         -0.01%         75         3.218           32         IFC 8         Delta Tau Delta         67         3.212         1.05%         43         3.218             All Interfraternity         841         3.201         0.75%         622         3.200             All Interfraternity Council (IPC)         775         3.201		IVIGC 8						
26         NPHC 4         Alpha Kappa Alpha Sorority, Inc.         14         3.261         0.97%         5         3.119           27         MGC 10         Kappa Phi Lambda Sorority, Inc.         23         3.248         -1.48%         23         3.248           28         IFC 4         Sigma Alpha Epsilon         58         3.247         0.86%         46         3.243           29         IFC 5         Alpha Epsilon Pi         41         3.239         -1.58%         26         3.260           30         IFC 6         Pi Kappa Alpha         94         3.235         1.53%         64         3.237           31         IFC 7         Phi Delta Theta         92         3.226         -0.01%         75         3.218           32         IFC 8         Delta Tau Delta         67         3.212         1.05%         43         3.218             All Interfraternity         841         3.201         0.75%         622         3.200             All Interfraternity Council (IFC)         775         3.201         0.71%         566         3.199             All National Pan-Hellenic Council (NPHC)         65         3.181 <td></td> <td> MCC 0</td> <td></td> <td></td> <td></td> <td></td> <td></td> <td></td>		 MCC 0						
27         MGC 10         Kappa Phi Lambda Sorority, Inc.         23         3.248         -1.48%         23         3.248           28         IFC 4         Sigma Alpha Epsilon         58         3.247         0.86%         46         3.243           29         IFC 5         Alpha Epsilon Pi         41         3.239         -1.58%         26         3.260           30         IFC 6         Pi Kappa Alpha         94         3.235         1.53%         64         3.237           31         IFC 7         Phi Delta Theta         92         3.226         -0.01%         75         3.218           32         IFC 8         Delta Tau Delta         67         3.212         1.05%         43         3.218             All Interfraternity         841         3.201         0.75%         622         3.200             All Interfraternity Council (IFC)         775         3.201         0.71%         566         3.199             All Interfraternity Council (IFC)         775         3.201         0.71%         566         3.199             All Interfraternity Council (IFC)         77         3.179 </td <td></td> <td></td> <td></td> <td>1</td> <td></td> <td></td> <td></td> <td></td>				1				
28         IFC 4         Sigma Alpha Epsilon         58         3.247         0.86%         46         3.243           29         IFC 5         Alpha Epsilon Pi         41         3.239         -1.58%         26         3.260           30         IFC 6         Pi Kappa Alpha         94         3.235         1.53%         64         3.237           31         IFC 7         Phi Delta Theta         92         3.226         -0.01%         75         3.218           32         IFC 8         Delta Tau Delta         67         3.212         1.05%         43         3.218             All Interfraternity         841         3.201         0.75%         622         3.200             All Interfraternity Council (IFC)         775         3.201         0.71%         566         3.199             All National Pan-Hellenic Council (NPHC)         65         3.181         2.36%         40         3.118           33         NPHC 5         Kappa Alpha Psi Fraternity, Inc.         7         3.179         -3.63%         5         3.214           34         MGC 11         Sigma Lambda Beta Fraternity, Inc.         13		<del></del>		1				
29         IFC 5         Alpha Epsilon Pi         41         3.239         -1.58%         26         3.260           30         IFC 6         Pi Kappa Alpha         94         3.235         1.53%         64         3.237           31         IFC 7         Phi Delta Theta         92         3.226         -0.01%         75         3.218           32         IFC 8         Delta Tau Delta         67         3.212         1.05%         43         3.218            All Fraternity         841         3.201         0.75%         622         3.200            All Interfraternity Council (IFC)         775         3.201         0.71%         566         3.199            All National Pan-Hellenic Council (NPHC)         65         3.181         2.36%         40         3.118           33         NPHC 5         Kappa Alpha Psi Fraternity, Inc.         7         3.179         -3.63%         5         3.214           34         MGC 11         Sigma Lambda Beta Fraternity, Inc.         13         3.136         2.31%         9         3.075           35         IFC 9         Sigma Chi         83         3.124         0.45%         64         3.126								
30   IFC 6				1				
31         IFC 7         Phi Delta Theta         92         3.226         -0.01%         75         3.218           32         IFC 8         Delta Tau Delta         67         3.212         1.05%         43         3.218             All Interfraternity         841         3.201         0.75%         622         3.200             All Interfraternity Council (IFC)         775         3.201         0.75%         622         3.200             All Interfraternity Council (IFC)         775         3.201         0.71%         566         3.199             All Interfraternity Council (IFC)         75         3.201         0.71%         566         3.199             All Interfraternity Council (IFC)         75         3.201         0.71%         566         3.199             All Interfraternity Council (IFC)         75         3.201         0.71%         566         3.199             All Interfraternity Council (INPHC)         65         3.181         2.36%         40         3.118           3         IFC 9         Sigma Lambda Beta Fraternity		<del></del>		1				
32         IFC 8         Delta Tau Delta         67         3.212         1.05%         43         3.218             All Interfraternity         841         3.201         0.75%         622         3.200             All Interfraternity Council (IFC)         775         3.201         0.71%         566         3.199             All National Pan-Hellenic Council (NPHC)         65         3.181         2.36%         40         3.118           33         NPHC 5         Kappa Alpha Psi Fraternity, Inc.         7         3.179         -3.63%         5         3.214           34         MGC 11         Sigma Lambda Beta Fraternity, Inc.         13         3.136         2.31%         9         3.075           35         IFC 9         Sigma Pi         23         3.126         4.84%         19         3.113           36         IFC 10         Sigma Chi         83         3.124         0.45%         64         3.126           37         IFC 11         Sigma Gamma Rho Sorority, Inc.         4         3.100         5.95%         4         3.009           38         NPHC 6         Sigma Gamma Rho Sorority, Inc.         3				1				
All Fraternity								
All Interfraternity Council (IFC) 775 3.201 0.71% 566 3.199 All National Pan-Hellenic Council (NPHC) 65 3.181 2.36% 40 3.118 33 NPHC 5 Kappa Alpha Psi Fraternity, Inc. 7 3.179 -3.63% 5 3.214 34 MGC 11 Sigma Lambda Beta Fraternity, Inc. 13 3.136 2.31% 9 3.075 35 IFC 9 Sigma Pi 23 3.126 4.84% 19 3.113 36 IFC 10 Sigma Chi 83 3.124 0.45% 64 3.126 37 IFC 11 Sigma Nu 45 3.116 2.24% 32 3.098 38 NPHC 6 Sigma Gamma Rho Sorority, Inc. 4 3.100 5.95% 4 3.100 39 IFC 12 Kappa Sigma 76 3.094 0.99% 47 3.082 40 MGC 12 Lambda Theta Phi Fraternity, Inc. 3 ^ 9.18% 2 ^ 41 NPHC 7 Alpha Phi Alpha Fraternity, Inc. 7 3.029 0.34% 7 3.029 42 NPHC 8 Omega Psi Phi Fraternity, Inc. 5 2.958 1.13% 2 ^ 43 IFC 13 Pi Kappa Phi 28 2.802 -3.47% 19 2.746		IFC 8						
All National Pan-Hellenic Council (NPHC) 65 3.181 2.36% 40 3.118 33 NPHC 5 Kappa Alpha Psi Fraternity, Inc. 7 3.179 -3.63% 5 3.214 34 MGC 11 Sigma Lambda Beta Fraternity, Inc. 13 3.136 2.31% 9 3.075 35 IFC 9 Sigma Pi 23 3.126 4.84% 19 3.113 36 IFC 10 Sigma Chi 83 3.124 0.45% 64 3.126 37 IFC 11 Sigma Nu 45 3.116 2.24% 32 3.098 38 NPHC 6 Sigma Gamma Rho Sorority, Inc. 4 3.100 5.95% 4 3.100 39 IFC 12 Kappa Sigma 76 3.094 0.99% 47 3.082 40 MGC 12 Lambda Theta Phi Fraternity, Inc. 3 ^ 9.18% 2 ^ 41 NPHC 7 Alpha Phi Alpha Fraternity, Inc. 7 3.029 0.34% 7 3.029 42 NPHC 8 Omega Psi Phi Fraternity, Inc. 5 2.958 1.13% 2 ^ 43 IFC 13 Pi Kappa Phi 28 2.802 -3.47% 19 2.746			·					
33         NPHC 5         Kappa Alpha Psi Fraternity, Inc.         7         3.179         -3.63%         5         3.214           34         MGC 11         Sigma Lambda Beta Fraternity, Inc.         13         3.136         2.31%         9         3.075           35         IFC 9         Sigma Pi         23         3.126         4.84%         19         3.113           36         IFC 10         Sigma Chi         83         3.124         0.45%         64         3.126           37         IFC 11         Sigma Nu         45         3.116         2.24%         32         3.098           38         NPHC 6         Sigma Gamma Rho Sorority, Inc.         4         3.100         5.95%         4         3.100           39         IFC 12         Kappa Sigma         76         3.094         0.99%         47         3.082           40         MGC 12         Lambda Theta Phi Fraternity, Inc.         3         ^         9.18%         2         ^           41         NPHC 7         Alpha Phi Alpha Fraternity, Inc.         7         3.029         0.34%         7         3.029           42         NPHC 8         Omega Psi Phi Fraternity, Inc.         5         2.958 <td< td=""><td></td><td></td><td></td><td>_</td><td></td><td></td><td></td><td></td></td<>				_				
34         MGC 11         Sigma Lambda Beta Fraternity, Inc.         13         3.136         2.31%         9         3.075           35         IFC 9         Sigma Pi         23         3.126         4.84%         19         3.113           36         IFC 10         Sigma Chi         83         3.124         0.45%         64         3.126           37         IFC 11         Sigma Nu         45         3.116         2.24%         32         3.098           38         NPHC 6         Sigma Gamma Rho Sorority, Inc.         4         3.100         5.95%         4         3.100           39         IFC 12         Kappa Sigma         76         3.094         0.99%         47         3.082           40         MGC 12         Lambda Theta Phi Fraternity, Inc.         3         ^         9.18%         2         ^           41         NPHC 7         Alpha Phi Alpha Fraternity, Inc.         7         3.029         0.34%         7         3.029           42         NPHC 8         Omega Psi Phi Fraternity, Inc.         5         2.958         1.13%         2         ^           43         IFC 13         Pi Kappa Phi         28         2.802         -3.47% <td< td=""><td></td><td>NDUC 5</td><td></td><td></td><td></td><td></td><td></td><td></td></td<>		NDUC 5						
35         IFC 9         Sigma Pi         23         3.126         4.84%         19         3.113           36         IFC 10         Sigma Chi         83         3.124         0.45%         64         3.126           37         IFC 11         Sigma Nu         45         3.116         2.24%         32         3.098           38         NPHC 6         Sigma Gamma Rho Sorority, Inc.         4         3.100         5.95%         4         3.100           39         IFC 12         Kappa Sigma         76         3.094         0.99%         47         3.082           40         MGC 12         Lambda Theta Phi Fraternity, Inc.         3         ^         9.18%         2         ^           41         NPHC 7         Alpha Phi Alpha Fraternity, Inc.         7         3.029         0.34%         7         3.029           42         NPHC 8         Omega Psi Phi Fraternity, Inc.         5         2.958         1.13%         2         ^           43         IFC 13         Pi Kappa Phi         28         2.802         -3.47%         19         2.746				<u> </u>				
36         IFC 10         Sigma Chi         83         3.124         0.45%         64         3.126           37         IFC 11         Sigma Nu         45         3.116         2.24%         32         3.098           38         NPHC 6         Sigma Gamma Rho Sorority, Inc.         4         3.100         5.95%         4         3.100           39         IFC 12         Kappa Sigma         76         3.094         0.99%         47         3.082           40         MGC 12         Lambda Theta Phi Fraternity, Inc.         3         ^         9.18%         2         ^           41         NPHC 7         Alpha Phi Alpha Fraternity, Inc.         7         3.029         0.34%         7         3.029           42         NPHC 8         Omega Psi Phi Fraternity, Inc.         5         2.958         1.13%         2         ^           43         IFC 13         Pi Kappa Phi         28         2.802         -3.47%         19         2.746				-				
37         IFC 11         Sigma Nu         45         3.116         2.24%         32         3.098           38         NPHC 6         Sigma Gamma Rho Sorority, Inc.         4         3.100         5.95%         4         3.100           39         IFC 12         Kappa Sigma         76         3.094         0.99%         47         3.082           40         MGC 12         Lambda Theta Phi Fraternity, Inc.         3         ^         9.18%         2         ^           41         NPHC 7         Alpha Phi Alpha Fraternity, Inc.         7         3.029         0.34%         7         3.029           42         NPHC 8         Omega Psi Phi Fraternity, Inc.         5         2.958         1.13%         2         ^           43         IFC 13         Pi Kappa Phi         28         2.802         -3.47%         19         2.746				1				
38       NPHC 6       Sigma Gamma Rho Sorority, Inc.       4       3.100       5.95%       4       3.100         39       IFC 12       Kappa Sigma       76       3.094       0.99%       47       3.082         40       MGC 12       Lambda Theta Phi Fraternity, Inc.       3       ^       9.18%       2       ^         41       NPHC 7       Alpha Phi Alpha Fraternity, Inc.       7       3.029       0.34%       7       3.029         42       NPHC 8       Omega Psi Phi Fraternity, Inc.       5       2.958       1.13%       2       ^         43       IFC 13       Pi Kappa Phi       28       2.802       -3.47%       19       2.746		<del></del>		1				
39       IFC 12       Kappa Sigma       76       3.094       0.99%       47       3.082         40       MGC 12       Lambda Theta Phi Fraternity, Inc.       3       ^       9.18%       2       ^         41       NPHC 7       Alpha Phi Alpha Fraternity, Inc.       7       3.029       0.34%       7       3.029         42       NPHC 8       Omega Psi Phi Fraternity, Inc.       5       2.958       1.13%       2       ^         43       IFC 13       Pi Kappa Phi       28       2.802       -3.47%       19       2.746								
40       MGC 12       Lambda Theta Phi Fraternity, Inc.       3       ^       9.18%       2       ^         41       NPHC 7       Alpha Phi Alpha Fraternity, Inc.       7       3.029       0.34%       7       3.029         42       NPHC 8       Omega Psi Phi Fraternity, Inc.       5       2.958       1.13%       2       ^         43       IFC 13       Pi Kappa Phi       28       2.802       -3.47%       19       2.746				+				
41       NPHC 7       Alpha Phi Alpha Fraternity, Inc.       7       3.029       0.34%       7       3.029         42       NPHC 8       Omega Psi Phi Fraternity, Inc.       5       2.958       1.13%       2       ^         43       IFC 13       Pi Kappa Phi       28       2.802       -3.47%       19       2.746				-				
42       NPHC 8       Omega Psi Phi Fraternity, Inc.       5       2.958       1.13%       2       ^         43       IFC 13       Pi Kappa Phi       28       2.802       -3.47%       19       2.746				1				
43 IFC 13 Pi Kappa Phi 28 <b>2.802</b> - <b>3.47</b> % 19 2.746				1				
				ł				
44   NPHC 9   Phi Beta Sigma Fraternity, Inc.   4   <b>2.756</b>   <b>-1.25%</b>   4   2.756				1				
*Total All Mambars are calculated into the Average CDAs and does not include members with undefined status or abroa								2.756

		New Members		
FSL NM			Cumulative	%
	Organization	Total	GPA	
Rank	Organization	1.1		Change~
1	Delta Gamma	41	3.577	45 570/
2	Lambda Theta Phi Fraternity, Inc.	1	۸	15.57%
3	Delta Sigma Theta Sorority, Inc.	11	3.539	
4	alpha Kappa Delta Phi Sorority, Inc.	13	3.519	15.25%
5	Sigma Kappa	37	3.512	3.40%
6	Gamma Phi Beta	48	3.484	-5.19%
7	Chi Omega	47	3.480	7.37%
8	Sigma Delta Tau	54	3.479	-0.43%
9	Kappa Delta	43	3.441	4.77%
10	Zeta Tau Alpha	47	3.437	-5.22%
	All Sorority	451	3.435	2.45%
	All Panhellenic Association (PHA)	409	3.435	-0.82%
	All Multicultural Greek Council (MGC)	27	3.418	4.39%
	All Undergraduate Female	21,136	3.402	0.59%
11	Alpha Omicron Pi	11	3.362	-0.23%
	All Fraternity & Sorority Life (FSL)	670	3.361	1.20%
12	Alpha Kappa Alpha Sorority, Inc.	9	3.357	
	All Undergraduate <sup>1</sup>	37,225	3.345	0.67%
13	Beta Theta Pi	13	3.343	4.41%
14	Sigma Lambda Beta Fraternity, Inc.	4	3.330	6.66%
	All National Pan-Hellenic Council (NPHC)	25	3.313	3.52%
15	Lambda Theta Alpha Sorority, Inc.	7	3.310	1.35%
16	Zeta Beta Tau	15	3.308	-1.37%
17	Omega Phi Beta Sorority, Inc.	2	3.308	
18	Alpha Delta Pi	41	3.295	-8.72%
19	Phi Delta Theta	17	3.292	-2.44%
20	Sigma Alpha Epsilon	12	3.285	-3.03%
21	Sigma Nu	13	3.277	0.10%
	All Undergraduate Male	16,081	3.272	0.78%
	All Undergraduate Undisclosed	8	3.264	-12.63%
22	Sigma Pi	4	3.258	-1.22%
23	Pi Kappa Alpha	30	3.220	-1.53%
	All Interfraternity Council (IFC)	209	3.216	-2.62%
24	Delta Delta Delta	40	3.205	-7.06%
	All Fraternity	219	3.205	-2.88%
25	Sigma Phi Epsilon	9	3.196	-2.57%
26	Delta Tau Delta	24	3.188	-2.69%
27	Pi Kappa Phi	9	3.159	14.55%
28	Kappa Sigma	29	3.134	-5.71%
29	Sigma Chi	19	3.112	-4.60%
30	Alpha Epsilon Pi	15	3.112	1.42%
31	Kappa Alpha Psi Fraternity, Inc.	2	^	
32	Omega Psi Phi Fraternity, Inc.	3	۸	-24.58%
~-	55 <sub>0</sub>			

<sup>\*</sup>Total All Members are calculated into the Average GPAs and does not include members with undefined status or abroad members without a listed GPA

 $<sup>^{\</sup>sim}\,\%$  Change is the difference between the current semester versus the previous semester

<sup>^</sup>Chapter has  $\leq$  3 members, so their GPA will not be released for privacy

<sup>--</sup>Not Applicable

<sup>&</sup>lt;sup>1</sup>All Undergraduate Total students does not include 8 All Undergraduate Undisclosed students



### Fall 2024 Semester/Term GPA Data - Interfraternity Council (IFC)

**Student Success** 

Fraternity & Sorority Life		All Members			<b>Initiated Members</b>	
Council			Semester/	%		Semester/
Rank	Organization	Total*	Term GPA	Change~	Total*	Term GPA
1	Beta Theta Pi	34	3.373	2.52%	21	3.337
	All Undergraduate <sup>1</sup>	37,225	3.363	1.68%		-
	All Fraternity & Sorority Life (FSL)	2,233	3.345	2.92%	1,563	3.386
2	Sigma Phi Epsilon	45	3.305	5.36%	36	3.381
	All Undergraduate Male	16,081	3.286	2.12%		-
3	Zeta Beta Tau	89	3.281	3.40%	74	3.303
4	Sigma Nu	45	3.260	11.94%	32	3.297
5	Phi Delta Theta	92	3.221	2.91%	75	3.258
6	Sigma Alpha Epsilon	58	3.208	3.48%	46	3.245
7	Sigma Pi	23	3.202	9.96%	19	3.315
8	Pi Kappa Alpha	94	3.197	3.26%	64	3.282
	All Interfraternity Council (IFC)	775	3.191	3.06%	566	3.262
9	Delta Tau Delta	67	3.189	1.76%	43	3.218
10	Alpha Epsilon Pi	41	3.181	-2.12%	26	3.407
	All Fraternity	841	3.179	2.90%	622	3.246
11	Sigma Chi	83	3.141	1.96%	64	3.270
12	Kappa Sigma	76	3.004	2.06%	47	3.156
13	Pi Kappa Phi	28	2.809	0.08%	19	2.699

		New Members			
Council		Total	Semester/	%	
NM Rank	Organization	Total	Term GPA	Change~	
1	Beta Theta Pi	13	3.430	18.70%	
	All Undergraduate <sup>1</sup>	37,225	3.363	1.68%	
	All Undergraduate Male	16,081	3.286	2.12%	
	All Fraternity & Sorority Life (FSL)	670	3.250	4.34%	
2	Sigma Nu	13	3.170	17.12%	
3	Zeta Beta Tau	15	3.161	2.08%	
4	Delta Tau Delta	24	3.142	11.21%	
5	Sigma Alpha Epsilon	12	3.080	-5.01%	
6	Phi Delta Theta	17	3.060	1.18%	
7	Pi Kappa Phi	9	3.040	10.53%	
8	Pi Kappa Alpha	30	3.010	5.70%	
	All Interfraternity Council (IFC)	209	2.999	-1.50%	
	All Fraternity	218	2.992	-1.29%	
9	Sigma Phi Epsilon	9	2.991	0.86%	
10	Alpha Epsilon Pi	15	2.774	3.17%	
11	Kappa Sigma	29	2.773	-11.57%	
12	Sigma Chi	19	2.723	-18.08%	
13	Sigma Pi	4	2.692	-12.45%	

Updated: 02-25-2025 04:00PM

**New Members** 

# SOUTH FLORIDA

### **Fraternity and Sorority Life Scholarship Report**

### Fall 2024 Cumulative GPA Data - Interfraternity Council (IFC)

Student Success					
Fraternity & Sorority Life		All Member	'S	Initiate	ed Members
		Cumulative	%		Cumulative
Organization	Total*	GPA	Change~	Total*	GPA
Beta Theta Pi	34	3.431	-0.10%	21	3.461
All Undergraduate <sup>1</sup>	37,225	3.345	0.67%		
All Fraternity & Sorority Life (FSL)	2,233	3.337	0.81%	1,563	3.333
Sigma Phi Epsilon	45	3.292	1.72%	36	3.305
Zeta Beta Tau	89	3.290	0.46%	74	3.288
All Undergraduate Male	16,081	3.272	0.78%		
Sigma Alpha Epsilon	58	3.247	0.86%	46	3.243
Alpha Epsilon Pi	41	3.239	-1.58%	26	3.260
Pi Kappa Alpha	94	3.235	1.53%	64	3.237
Phi Delta Theta	92	3.226	-0.01%	75	3.218
Delta Tau Delta	67	3.212	1.05%	43	3.218
All Fraternity	841	3.201	0.75%	622	3.200
All Interfraternity Council (IFC)	775	3.201	0.71%	566	3.199
Sigma Pi	23	3.126	4.84%	19	3.113
Sigma Chi	83	3.124	0.45%	64	3.126
Sigma Nu	45	3.116	2.24%	32	3.098
Kappa Sigma	76	3.094	0.99%	47	3.082
Pi Kappa Phi	28	2.802	-3.47%	19	2.746
	Organization Beta Theta Pi All Undergraduate All Fraternity & Sorority Life (FSL) Sigma Phi Epsilon Zeta Beta Tau All Undergraduate Male Sigma Alpha Epsilon Alpha Epsilon Pi Pi Kappa Alpha Phi Delta Theta Delta Tau Delta All Fraternity All Interfraternity Council (IFC) Sigma Pi Sigma Chi Sigma Nu Kappa Sigma Pi Kappa Phi	Organization Beta Theta Pi  All Undergraduate  All Undergraduate  All Fraternity & Sorority Life (FSL)  Zeta Beta Tau  All Undergraduate Male  All Undergraduate Male  Sigma Alpha Epsilon  Alpha Epsilon  Pi Kappa Alpha  Phi Delta Theta  Delta Tau Delta  All Interfraternity Council (IFC)  Sigma Pi  Sigma Nu  Kappa Sigma  76  Pi Kappa Phi  28	Praternity & Sorority Life  Organization Beta Theta Pi All Undergraduate All Fraternity & Sorority Life (FSL) Sigma Phi Epsilon All Undergraduate Male Alpha Epsilon All Interfraternity All Fraternity All Fraternity All Fraternity All Interfraternity Council (IFC) Sigma Pi Sigma Pi Sigma Nu Als Sigma Nu Als Sigma Nu Als Sigma Nu Als Sigma Pi Sigma Pi Sigma Sigma Als Sigma Pi Sigma Nu Als Sigma Pi Sigma Nu Als Sigma Nu Als Sigma Pi Sigma Sigma Als Sigma Pi Sigma Pi Sigma Nu Als Sigma Pi Sigma P	All Members           Organization         Total*         Cumulative GPA         % Change~           Beta Theta Pi         34         3.431         -0.10%           All Undergraduate¹         37,225         3.345         0.67%           All Fraternity & Sorority Life (FSL)         2,233         3.337         0.81%           Sigma Phi Epsilon         45         3.292         1.72%           Zeta Beta Tau         89         3.290         0.46%           All Undergraduate Male         16,081         3.272         0.78%           Sigma Alpha Epsilon         58         3.247         0.86%           Alpha Epsilon Pi         41         3.239         -1.58%           Pi Kappa Alpha         94         3.235         1.53%           Phi Delta Theta         92         3.226         -0.01%           Delta Tau Delta         67         3.212         1.05%           All Interfraternity Council (IFC)         775         3.201         0.75%           All Sigma Pi         23         3.126         4.84%           Sigma Chi         83         3.124         0.45%           Sigma Nu         45         3.116         2.24%           Kappa Sigma	Name

Council NM Rank	Organization	Total	Cumulative GPA	% Chango~
INIVI KATIK	ŭ	676		Change~
	All Fraternity & Sorority Life (FSL)	670	3.361	1.20%
	All Undergraduate <sup>1</sup>	37,225	3.345	0.67%
1	Beta Theta Pi	13	3.343	4.41%
2	Zeta Beta Tau	15	3.308	-1.37%
3	Phi Delta Theta	17	3.292	-2.44%
4	Sigma Alpha Epsilon	12	3.285	-3.03%
5	Sigma Nu	13	3.277	0.10%
	All Undergraduate Male	16,081	3.272	0.78%
6	Sigma Pi	4	3.258	-1.22%
7	Pi Kappa Alpha	30	3.220	-1.53%
	All Interfraternity Council (IFC)	209	3.216	-2.62%
	All Fraternity	219	3.205	-2.88%
8	Sigma Phi Epsilon	9	3.196	-2.57%
9	Delta Tau Delta	24	3.188	-2.69%
10	Pi Kappa Phi	9	3.159	14.55%
11	Kappa Sigma	29	3.134	-5.71%
12	Sigma Chi	19	3.112	-4.60%
13	Alpha Epsilon Pi	15	3.112	1.42%

<sup>\*</sup>Total All Members are calculated into the Average GPAs and does not include members with undefined status or abroad members without a listed GPA

<sup>\*</sup>Total All Members are calculated into the Average GPAs and does not include members with undefined status or abroad members without a listed GPA

<sup>~ %</sup> Change is the difference between the current semester versus the previous semester

<sup>^</sup>Chapter has ≤ 3 members, so their GPA will not be released for privacy

<sup>--</sup>Not Applicable

<sup>&</sup>lt;sup>1</sup>All Undergraduate Total students does not include 8 All Undergraduate Undisclosed students

 $<sup>^{\</sup>sim}$  % Change is the difference between the current semester versus the previous semester

<sup>^</sup>Chapter has ≤ 3 members, so their GPA will not be released for privacy

<sup>--</sup>Not Applicable

<sup>&</sup>lt;sup>1</sup>All Undergraduate Total students does not include 8 All Undergraduate Undisclosed students



Fall 2024 Semester/Term GPA Data - Multicultural Greek Council (MGC)

Updated: 02-25-2025 05:00PM

Fraternity & Sorority Life			All Member	'S	Initiated Members	
Council			Semester/	%		Semester/
Rank	Organization	Total*	Term GPA	Change~	Total*	Term GPA
1	Sigma Lambda Gamma Sorority, Inc.	7	3.608	6.77%	7	3.608
2	Omega Phi Beta Sorority, Inc.	4	3.578	-0.23%	2	٨
3	Delta Tau Lambda Sorority, Inc.	9	3.573	9.93%	9	3.573
4	Delta Epsilon Psi Fraternity, Inc.	5	3.465	-4.57%	5	3.465
	All Sorority	1,392	3.442	2.88%	941	3.476
-	All Undergraduate Female	21,136	3.421	1.35%		
5	Pi Delta Psi Fraternity, Inc.	16	3.403	2.72%	16	3.403
6	Lambda Theta Alpha Sorority, Inc.	11	3.403	-3.03%	4	3.523
7	Sigma Beta Rho Fraternity, Inc.	3	۸	32.94%	3	۸
-	All Undergraduate <sup>1</sup>	37,225	3.363	1.68%		
	All Fraternity & Sorority Life (FSL)	2,233	3.345	2.92%	1,563	3.386
8	alpha Kappa Delta Phi Sorority, Inc.	32	3.334	5.87%	19	3.284
-	All Undergraduate Male	16,081	3.286	2.12%		
-	All Multicultural Greek Council (MGC)	133	3.241	3.97%	106	3.201
	All Fraternity	841	3.179	2.90%	622	3.246
9	Chi Upsilon Sigma Sorority, Inc.	7	2.973	-4.47%	7	2.973
10	Kappa Phi Lambda Sorority, Inc.	23	2.942	2.36%	23	2.942
11	Sigma Lambda Beta Fraternity, Inc.	13	2.937	11.65%	9	2.763
12	Lambda Theta Phi Fraternity, Inc.	3	۸	23.18%	2	٨

		New Members			
Council		Total	Semester/	%	
NM Rank	Organization	TOtal	Term GPA	Change~	
1	Omega Phi Beta Sorority, Inc.	2	^		
2	Lambda Theta Phi Fraternity, Inc.	1	<	27.56%	
	All Undergraduate Female	21,136	3.421	1.35%	
3	alpha Kappa Delta Phi Sorority, Inc.	13	3.401	48.63%	
	All Multicultural Greek Council (MGC)	27	3.388	17.66%	
	All Sorority	451	3.372	4.12%	
	All Undergraduate <sup>1</sup>	37,225	3.363	1.68%	
4	Lambda Theta Alpha Sorority, Inc.	7	3.347	-4.62%	
5	Sigma Lambda Beta Fraternity, Inc.	4	3.296	24.28%	
	All Undergraduate Male	16,081	3.286	2.12%	
	All Fraternity & Sorority Life (FSL)	670	3.250	4.34%	
	All Fraternity	218	2.992	-1.29%	

# SOUTH FLORIDA

# **Fraternity and Sorority Life Scholarship Report**

Fall 2024 Cumulative GPA Data - Multicultural Greek Council (MGC)

	Student Success					
	Fraternity & Sorority Life		All Members		Initiated Members	
Council			Cumulative	%		Cumulative
Rank	Organization	Total*	GPA	Change~	Total*	GPA
1	Sigma Lambda Gamma Sorority, Inc.	7	3.631	1.80%	7	3.631
2	Delta Epsilon Psi Fraternity, Inc.	5	3.539	1.53%	5	3.539
3	Delta Tau Lambda Sorority, Inc.	9	3.484	2.07%	9	3.484
4	Pi Delta Psi Fraternity, Inc.	16	3.447	1.86%	16	3.447
	All Sorority	1,392	3.422	0.86%	941	3.419
	All Undergraduate Female	21,136	3.402	0.59%	-	
5	Omega Phi Beta Sorority, Inc.	4	3.378	-5.30%	2	٨
6	alpha Kappa Delta Phi Sorority, Inc.	32	3.352	-0.39%	19	3.284
	All Undergraduate <sup>1</sup>	37,225	3.345	0.67%	-	
	All Fraternity & Sorority Life (FSL)	2,233	3.337	0.81%	1,563	3.333
1	All Multicultural Greek Council (MGC)	133	3.334	0.15%	106	3.320
7	Lambda Theta Alpha Sorority, Inc.	11	3.304	1.19%	4	3.298
	All Undergraduate Male	16,081	3.272	0.78%	1	
8	Sigma Beta Rho Fraternity, Inc.	3	^	4.20%	3	٨
9	Chi Upsilon Sigma Sorority, Inc.	7	3.262	-3.56%	7	3.262
10	Kappa Phi Lambda Sorority, Inc.	23	3.248	-1.48%	23	3.248
	All Fraternity	841	3.201	0.75%	622	3.200
11	Sigma Lambda Beta Fraternity, Inc.	13	3.136	2.31%	9	3.075
12	Lambda Theta Phi Fraternity, Inc.	3	^	9.18%	2	٨

			New Membe	rs
Council		Total	Cumulative	%
NM Rank	Organization	TOtal	GPA	Change~
1	Lambda Theta Phi Fraternity, Inc.	1	۸	15.57%
2	alpha Kappa Delta Phi Sorority, Inc.	13	3.519	15.25%
	All Sorority	451	3.435	2.45%
	All Multicultural Greek Council (MGC)	27	3.418	4.39%
	All Undergraduate Female	21,136	3.402	0.59%
	All Fraternity & Sorority Life (FSL)	670	3.361	1.20%
	All Undergraduate <sup>1</sup>	37,225	3.345	0.67%
3	Sigma Lambda Beta Fraternity, Inc.	4	3.330	6.66%
4	Lambda Theta Alpha Sorority, Inc.	7	3.310	1.35%
5	Omega Phi Beta Sorority, Inc.	2	<	
	All Undergraduate Male	16,081	3.272	0.78%
	All Fraternity	219	3.205	-2.88%

<sup>\*</sup>Total All Members are calculated into the Average GPAs and does not include members with undefined status or abroad members without a listed GPA

 $<sup>^{\</sup>sim}$  % Change is the difference between the current semester versus the previous semester

<sup>^</sup>Chapter has ≤ 3 members, so their GPA will not be released for privacy

<sup>--</sup>Not Applicable

<sup>&</sup>lt;sup>1</sup>All Undergraduate Total students does not include 8 All Undergraduate Undisclosed students

<sup>\*</sup>Total All Members are calculated into the Average GPAs and does not include members with undefined status or abroad members without a listed GPA

 $<sup>^{\</sup>sim}$  % Change is the difference between the current semester versus the previous semester

<sup>^</sup>Chapter has  $\leq$  3 members, so their GPA will not be released for privacy

<sup>--</sup>Not Applicable

<sup>&</sup>lt;sup>1</sup>All Undergraduate Total students does not include 8 All Undergraduate Undisclosed students



### Fall 2024 Semester/Term GPA Data - National Pan-Hellenic Council (NPHC)

Updated: 03-03-2025 01:30PM

Now Mombors

Fraternity & Sorority Life			All Members			Initiated Members	
Council	Trace may a control and		Semester/	%		Semester/	
Rank	Organization	Total*	Term GPA	Change~	Total*	Term GPA	
	All Sorority	1,392	3.442	2.88%	941	3.476	
	All Undergraduate Female	21,136	3.421	1.35%			
	All Undergraduate <sup>1</sup>	37,225	3.363	1.68%			
	All Fraternity & Sorority Life (FSL)	2,233	3.345	2.92%	1,563	3.386	
	All Undergraduate Male	16,081	3.286	2.12%		-	
1	Delta Sigma Theta Sorority, Inc.	19	3.267	8.89%	8	2.820	
	All Fraternity	841	3.179	2.90%	622	3.246	
2	Alpha Kappa Alpha Sorority, Inc.	14	3.177	14.64%	5	2.986	
3	Zeta Phi Beta Sorority, Inc.	2	^	-3.91%	۸	3.161	
4	Iota Phi Theta Fraternity, Inc.	3	^	-13.56%	3	۸	
	All National Pan-Hellenic Council (NPHC)	65	3.059	5.27%	40	2.940	
5	Sigma Gamma Rho Sorority, Inc.	4	3.056	23.91%	4	3.056	
6	Kappa Alpha Psi Fraternity, Inc.	7	3.013	-12.93%	5	3.166	
7	Phi Beta Sigma Fraternity, Inc.	4	2.945	-10.07%	4	2.945	
8	Alpha Phi Alpha Fraternity, Inc.	7	2.650	-4.28%	7	2.650	
9	Omega Psi Phi Fraternity, Inc.	5	2.384	15.96%	2	٨	

		New Members			
Council		Total	Semester/	%	
NM Rank	Organization	TOLAT	Term GPA	Change~	
1	Delta Sigma Theta Sorority, Inc.	11	3.575		
	All Undergraduate Female	21,136	3.421	1.35%	
	All Sorority	451	3.372	4.12%	
	All Undergraduate <sup>1</sup>	37,225	3.363	1.68%	
2	Alpha Kappa Alpha Sorority, Inc.	9	3.287		
	All Undergraduate Male	16,081	3.286	2.12%	
	All Fraternity & Sorority Life (FSL)	670	3.250	4.34%	
	All National Pan-Hellenic Council (NPHC)	25	3.237	14.35%	
	All Fraternity	218	2.992	-1.29%	
3	Kappa Alpha Psi Fraternity, Inc.	2	2.666		
4	Omega Psi Phi Fraternity, Inc.	3	1.903	-21.27%	



## **Fraternity and Sorority Life Scholarship Report**

### Fall 2024 Cumulative GPA Data - National Pan-Hellenic Council (NPHC)

	Student Success					
Fraternity & Sorority Life		All Members			<b>Initiated Members</b>	
Council			Cumulative	%		Cumulative
Rank	Organization	Total*	GPA	Change~	Total*	GPA
	All Sorority	1,392	3.422	0.86%	941	3.419
	All Undergraduate Female	21,136	3.402	0.59%		
1	Zeta Phi Beta Sorority, Inc.	2	^	7.84%	2	۸
2	Iota Phi Theta Fraternity, Inc.	3	^	-1.64%	3	۸
	All Undergraduate <sup>1</sup>	37,225	3.345	0.67%		
	All Fraternity & Sorority Life (FSL)	2,233	3.337	0.81%	1,563	3.333
3	Delta Sigma Theta Sorority, Inc.	19	3.315	1.75%	8	3.116
	All Undergraduate Male	16,081	3.272	0.78%		
4	Alpha Kappa Alpha Sorority, Inc.	14	3.261	0.97%	5	3.119
	All Fraternity	841	3.201	0.75%	622	3.200
	All National Pan-Hellenic Council (NPHC)	65	3.181	2.36%	40	3.118
5	Kappa Alpha Psi Fraternity, Inc.	7	3.179	-3.63%	5	3.214
6	Sigma Gamma Rho Sorority, Inc.	4	3.100	5.95%	4	3.100
7	Alpha Phi Alpha Fraternity, Inc.	7	3.029	0.34%	7	3.029
8	Omega Psi Phi Fraternity, Inc.	5	2.958	1.13%	2	۸
9	Phi Beta Sigma Fraternity, Inc.	4	2.756	-1.25%	4	2.756

			New Members			
Council		Total	Cumulative	%		
NM Rank	Organization	TOLAI	GPA	Change~		
1	Delta Sigma Theta Sorority, Inc.	11	3.539			
	All Sorority	451	3.435	2.45%		
	All Undergraduate Female	21,136	3.402	0.59%		
	All Fraternity & Sorority Life (FSL)	670	3.361	1.20%		
2	Alpha Kappa Alpha Sorority, Inc.	9	3.357			
	All Undergraduate <sup>1</sup>	37,225	3.345	0.67%		
	All National Pan-Hellenic Council (NPHC)	25	3.313	3.52%		
	All Undergraduate Male	16,081	3.272	0.78%		
	All Fraternity	219	3.205	-2.88%		
3	Kappa Alpha Psi Fraternity, Inc.	2	^			
4	Omega Psi Phi Fraternity, Inc.	3	^	-24.58%		

<sup>\*</sup>Total All Members are calculated into the Average GPAs and does not include members with undefined status or abroad members without a listed GPA

 $<sup>^{\</sup>sim}$  % Change is the difference between the current semester versus the previous semester

<sup>^</sup>Chapter has ≤ 3 members, so their GPA will not be released for privacy

<sup>--</sup>Not Applicable

<sup>&</sup>lt;sup>1</sup>All Undergraduate Total students does not include 8 All Undergraduate Undisclosed students

<sup>\*</sup>Total All Members are calculated into the Average GPAs and does not include members with undefined status or abroad members without a listed GPA

 $<sup>^{\</sup>sim}$  % Change is the difference between the current semester versus the previous semester  $^{\wedge}$ Chapter has  $\leq$  3 members, so their GPA will not be released for privacy

<sup>--</sup>Not Applicable

 $<sup>^{1}\!\</sup>text{All}$  Undergraduate Total students does not include 8 All Undergraduate Undisclosed students



**Student Success** 

# Fraternity and Sorority Life Scholarship Report

Fall 2024 Semester/Term GPA Data - Panhellenic Association (PHA)

Updated: 03-03-2025 01:45PM

Fraternity & Sorority Life		All Members			Initiated Members		
Council			Semester/	%		Semester/	
Rank	Organization	Total*	Term GPA	Change~	Total*	Term GPA	
1	Gamma Phi Beta	135	3.536	2.81%	87	3.554	
2	Delta Gamma	139	3.511	3.11%	98	3.537	
3	Chi Omega	136	3.508	2.70%	89	3.576	
4	Zeta Tau Alpha	148	3.507	2.84%	101	3.577	
5	Kappa Delta	140	3.482	2.94%	97	3.517	
	All Panhellenic Association (PHA)	1,260	3.462	2.52%	851	3.508	
6	Delta Delta Delta	136	3.459	2.31%	96	3.563	
	All Sorority	1,392	3.442	2.88%	941	3.476	
7	Sigma Delta Tau	138	3.429	1.25%	84	3.427	
8	Alpha Delta Pi	135	3.424	0.44%	94	3.533	
	All Undergraduate Female	21,136	3.421	1.35%			
9	Alpha Omicron Pi	43	3.378	6.12%	32	3.387	
	All Undergraduate <sup>1</sup>	37,225	3.363	1.68%			
	All Fraternity & Sorority Life (FSL)	2,233	3.345	2.92%	1,563	3.386	
10	Sigma Kappa	110	3.287	2.14%	37	3.252	

		New Members			
Council		Total	Semester/	%	
NM Rank	Organization	Total	Term GPA	Change~	
1	Gamma Phi Beta	48	3.504	-5.13%	
2	Delta Gamma	41	3.452		
3	Sigma Delta Tau	54	3.432	-0.99%	
	All Undergraduate Female	21,136	3.421	1.35%	
4	Kappa Delta	43	3.400	9.28%	
5	Chi Omega	47	3.380	-1.45%	
	All Sorority	451	3.372	4.12%	
	All Panhellenic Association (PHA)	409	3.367	-1.96%	
	All Undergraduate <sup>1</sup>	37,225	3.363	1.68%	
6	Sigma Kappa	37	3.354	1.14%	
7	Zeta Tau Alpha	47	3.354	-5.70%	
8	Alpha Omicron Pi	11	3.351	3.88%	
	All Fraternity & Sorority Life (FSL)	670	3.250	4.34%	
9	Delta Delta Delta	40	3.207	-3.80%	
10	Alpha Delta Pi	41	3.160	-12.66%	

<sup>\*</sup>Total All Members are calculated into the Average GPAs and does not include members with undefined status or abroad members without a listed GPA

# SOUTH FLORIDA

# **Fraternity and Sorority Life Scholarship Report**

Fall 2024 Cumulative GPA Data - Panhellenic Association (PHA)

SOUTH FLORIDA
Student Success
Fraternity & Sorority Life

Fraternity & Sorority Life		All Members			Initiated Members	
Council			Cumulative	%		Cumulative
Rank	Organization	Total*	GPA	Change~	Total*	GPA
1	Chi Omega	136	3.516	1.77%	89	3.523
2	Gamma Phi Beta	135	3.511	0.95%	87	3.518
3	Zeta Tau Alpha	148	3.476	-0.001%	101	3.485
4	Delta Gamma	139	3.468	1.54%	98	3.450
	All Panhellenic Association (PHA)	1,260	3.436	0.91%	851	3.436
5	Alpha Delta Pi	135	3.424	0.41%	94	3.444
	All Sorority	1,392	3.422	0.86%	941	3.419
6	Delta Delta Delta	136	3.402	0.67%	96	3.438
	All Undergraduate Female	21,136	3.402	0.59%		
7	Kappa Delta	140	3.400	0.85%	97	3.393
8	Sigma Delta Tau	138	3.389	-0.20%	84	3.363
9	Alpha Omicron Pi	43	3.373	1.95%	32	3.376
	All Undergraduate <sup>1</sup>	37,225	3.345	0.67%		
10	Sigma Kappa	110	3.342	1.59%	73	3.306
	All Fraternity & Sorority Life (FSL)	2,233	3.337	0.81%	1,563	3.333

		New Members			
Council		Total	Cumulative	%	
NM Rank	Organization	Total	GPA	Change~	
1	Delta Gamma	41	3.577		
2	Sigma Kappa	37	3.512	3.40%	
3	Gamma Phi Beta	48	3.484	-5.19%	
4	Chi Omega	47	3.480	7.37%	
5	Sigma Delta Tau	54	3.479	-0.43%	
6	Kappa Delta	43	3.441	4.77%	
7	Zeta Tau Alpha	47	3.437	-5.22%	
	All Sorority	451	3.435	2.45%	
	All Panhellenic Association (PHA)	409	3.435	-0.82%	
	All Undergraduate Female	21,136	3.402	0.59%	
8	Alpha Omicron Pi	11	3.362	-0.23%	
	All Fraternity & Sorority Life (FSL)	670	3.361	1.20%	
	All Undergraduate <sup>1</sup>	37,225	3.345	0.67%	
9	Alpha Delta Pi	41	3.295	-8.72%	
10	Delta Delta Delta	40	3.205	- <b>7.06</b> %	

<sup>\*</sup>Total All Members are calculated into the Average GPAs and does not include members with undefined status or abroad members without a listed GPA

 $<sup>^{\</sup>sim}\,\%$  Change is the difference between the current semester versus the previous semester

<sup>^</sup>Chapter has ≤ 3 members, so their GPA will not be released for privacy

<sup>--</sup>Not Applicable

<sup>&</sup>lt;sup>1</sup>All Undergraduate Total students does not include 8 All Undergraduate Undisclosed students

 $<sup>^{\</sup>sim}\,\%$  Change is the difference between the current semester versus the previous semester

<sup>^</sup>Chapter has ≤ 3 members, so their GPA will not be released for privacy

<sup>--</sup>Not Applicable

<sup>&</sup>lt;sup>1</sup>All Undergraduate Total students does not include 8 All Undergraduate Undisclosed students