

Joseph June¹, Dylan Jester¹, Lindsay Peterson¹, Mingyang Li², Xuxue Sun², Nazmus Sakib², & Kathryn Hyer¹ School of Aging Studies¹ and Industrial and Management Systems Engineering² The University of South Florida, Tampa, FL

Problem

Between September 4th and 10th, Hurricane Irma threatened to make landfall in Florida, forcing thousands of assisted livings throughout the state to implement emergency plans. Eventually Irma made two Florida landfall on Sept. 10, testing assisted living (AL) communities' emergency response plans and the industry's ability to protect residents. Older adults in residential care are especially vulnerable to harm during disasters because of their medical comorbidities, such as dementia, and functional impairments. Understanding how the decision to evacuate or shelter in place is critical to protecting older adults, given research showing that evacuation from residential care is associated with greater resident mortality and morbidity.

Hypothesis

We hypothesize that ALC characteristics will be associated with evacuation.

- AL size
- License type
- Profit status
- Use of Medicaid
- Rural or nonrural
- Memory care
- Optional State Supplementation (OSS) beds

Methodology

Data Source

Data are from the FLHealthSTAT monitoring system from September 2017. Florida ALs are required by the Florida Agency for Health Care Administration (AHCA) to update their status during an emergency situation. Facility characteristic data from the Florida AHCA website were matched using unique license numbers.

Effect of Hurricane Irma on Florida Assisted Living Communities

Methodology

Statistical Analysis

Chi-square and t-tests were conducted to test the association between whether a community evacuated and several characteristics.

- AL size
- License type
- Profit status
- Use of Medicaid
- Rural or nonrural
- Memory care
- Optional State Supplementation (OSS) beds, which are for low-income individuals.

Results

Overall Evacuation

408 (14.5%) out of 2,806 Florida ALs evacuated.

Significant Characteristics

- A lower proportion of Limited Mental Health (10.3%) licensed ALs evacuated compared to Standard (15.7%), Extended Congregate Care (16.3%), and Limited Nursing Services (16.7%) licensed ALs, p=.004.
- Facilities that evacuated had a lower proportion of Optional State Supplementation beds (M = .23) than those that sheltered in place (M = .34), *p*<.001.
- A higher proportion of rural ALs evacuated (16.3%) than urban/suburban ALs (13.2%), though the difference was only marginally significant, p=.056.

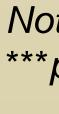







Ev







Results		
5 30 60 90 120 Miles	onville	
 Evacuated Not Evacuated Forcasted Track Uncertainty Zone 	FLORIDA Hiak EVERGIA INTIONAL PARKO	

Doculto

Fig. 1. 408 (14.5%) ALs across Florida evacuated in response to Hurricane Irma in September 2017

le	1	

acuation by Facility Characteristics				
Variable	Chi-sq	t-test	<i>p</i> - value	
ze	.444		.801	
cense Type	13.486		.004**	
ofit Status	1.789		.181	
edicaid	1.657		.198	
wnership	5.423		.143	
ural	3.638		.056	
emory Care	<.001		.995	
SS Beds		99.767	<.001***	

Note. N = 2806. OSS = Optional State Supplement*p < .05. ****p* < .001.

Acknowledgment

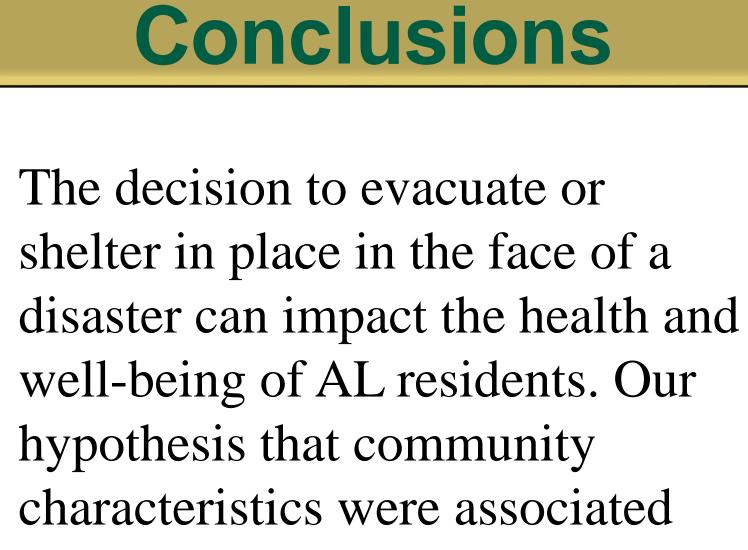
We would like to thank the Florida Agency for Health Care Administration for access to the data.

Contact author via email: jjune2@mail.usf.edu

Zone	Evacuated % (n)	Sheltered % (n)
Α	25.6% (40)	74.4% (116)
Β	18.5% (33)	81.5% (145)
C	6.7% (14)	93.3% (194)
D	4.0% (17)	96.0% (410)
E	2.9% (11)	97.1% (369)
Others	19.6% (11)	80.4% (45)

Table 3. 1 Evacuation by Order			
Evacuation	Evacuated	Sheltered	
Order	% (n)	% (n)	
Ordered	17.2% (77)	82.8% (372)	
Not Ordered	5.1% (49)	94.9% (907)	





with whether a community evacuated was partially confirmed.

- Those with Limited Mental Health licenses were less likely to evacuate.
- Those that did evacuate had a lower proportion of OSS beds.

Future research should explore these associations further and explore what other factors or characteristics influenced whether an AL community evacuated its residents for Hurricane Irma.

Table 2