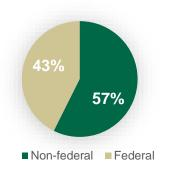
# CAS Research Metrics Annual Report

FY 2022

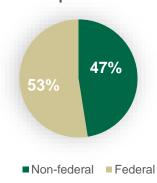


### CAS FY 2022 Research Data





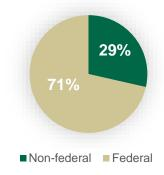
**301 Proposals Submitted** 



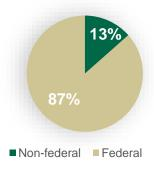
29.5%

**Effective F&A Rate** 

#### \$17.7 Million Award Dollars Received



129 Million Dollars Requested



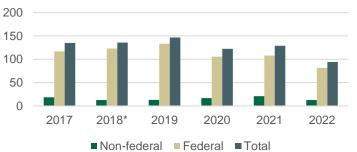
### CAS Research Award Data 2017-2022

CAS Dollars Awarded per Year (Millions)



Year (Millions)

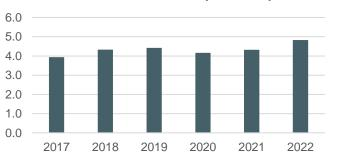
**CAS Award Dollars Requested per** 



**CAS Expenditures per Year (Million)** 



#### **CAS F&A Returns (Millions)**

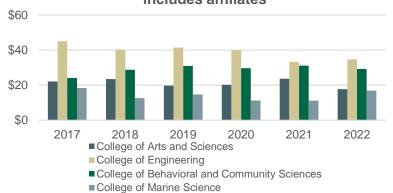


CAS Research College Comparison

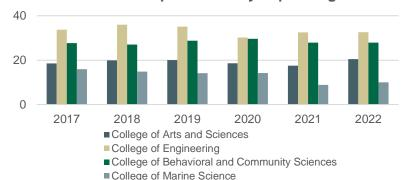


### **USF College Comparison**

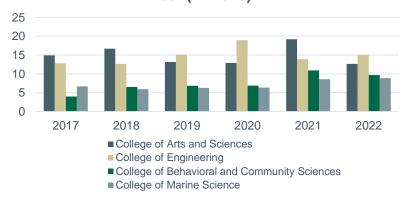




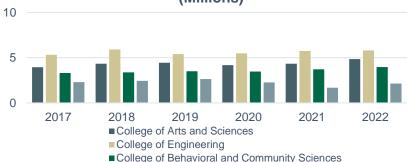
#### **Research Expenditures by Top Colleges**



#### Federal Award Dollars of Top Colleges per Year (Millions)



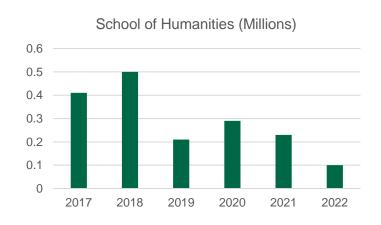
#### F&A Return College Comparison (Millions)

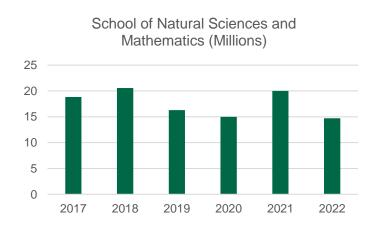



- College of Marine Science

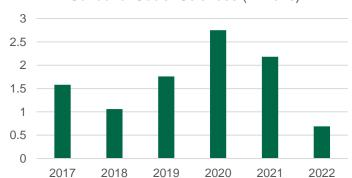
# **CAS** Research by School

# CAS Research Award Data by School 2017-2022

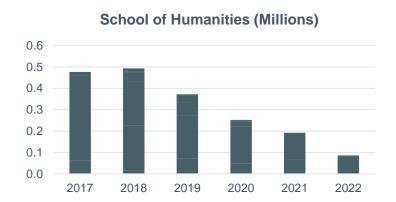




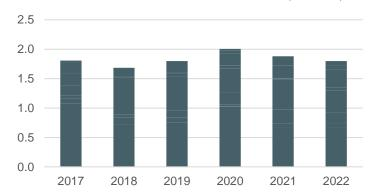




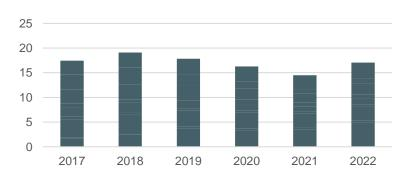
# CAS Research Expenditures by School 2017-2022



School of Social Sciences (Millions)



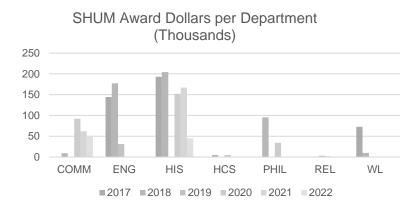
School of Natural Sciences and Mathematics (Millions)



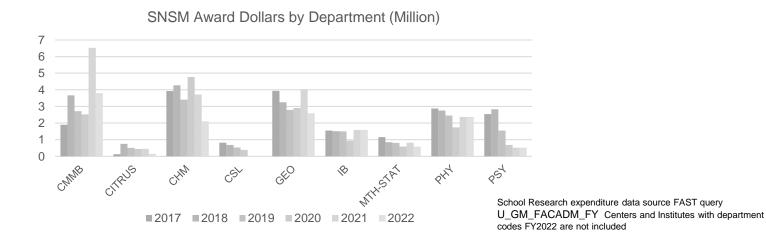
School Research expenditure data source FAST query U\_GM\_FACADM\_FY Centers and Institutes with department codes FY2022 are not included



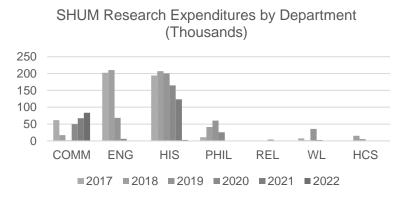
### **CAS** Research by School and Department

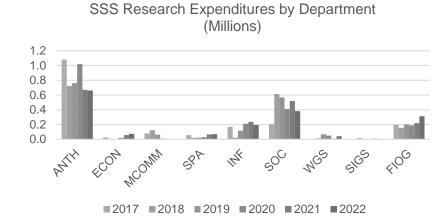


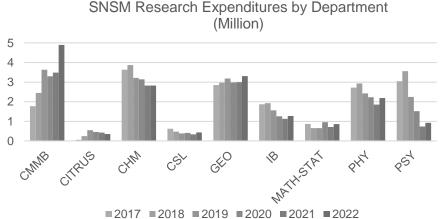




# **CAS** Research by School and Department







School Research expenditure data source FAST query U\_GM\_FACADM\_FY Centers and Institutes with department codes FY2022 are not included





College of Arts & Sciences